
Window Air Conditioner Supporting Bracket

Models: LBWB-A



General Description

- Supporting bracket for window air conditioner.
- Easy installation, no outdoor work needed.
- Built-in level for easy mounting angle adjustment.
- Fits 4"~15" thick walls with minimum 2" thick sill (to place the mounting block).
- Transfer the stress and weight from the window sill to the bracket.
- Minimize the damage to the outside wall.

| ltem | A(in) | B(in) | C(in) | Loading Capacity |
|------------|----------|----------|---------|------------------|
| LBWB-A-85 | 13-47/64 | 8-45/64 | 3-17/64 | 85 lbs |
| LBWB-A-165 | 17-3/64 | 10-43/64 | 3-17/64 | 165 lbs |

LBG Products

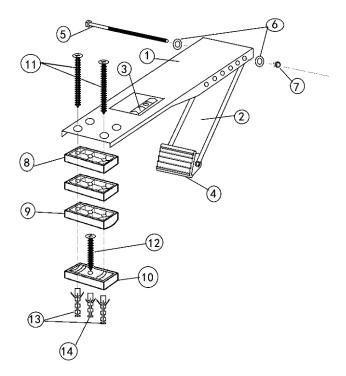
Submittal

Window Air Conditioner Supporting Bracket

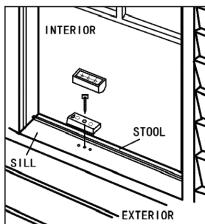
Parts Checklist

Item Qty. Description

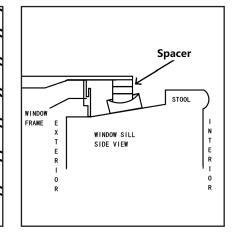
- 1 Body
- 1 Leg
- 1 level
- 1 Rubber Foot Pad
- 1 Bolt (M6*100)
- 2 Washer
- 1 Hex nut (M6)
- 3 Spacer, Flat
- 1 Spacer, Rounded
- 1 Block, Concave
- 2 Self-tapping Screw (6*75)
- 1 Self-tapping Screw (6*38)
- 2 Plastic Expansion anchor, long
- 1 Plastic Expansion anchor, short



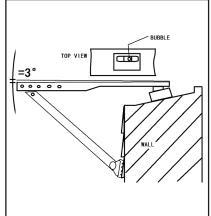
Installation



1 Drill on window sill.



② Add spacer to adjust height.



③ Slight down tilt (3°) needed for condensate management.